# Dome-Top Illuminating Bollard



# **DESCRIPTION**

The PBR1-D illuminating bollard is an economical versatile dome-top bollard ideal for retail centers, business parks, schools, transit centers, and medical facilities. Two optical distributions combined with a glass lens, white or silver cone reflector, or louvers achieve the desired coverage of areas while a choice of lumen packages and color temperatures ensure the right solution for a wide variety of applications. Options include GFCI outlet, fusing, surge protection, shielding, emergency battery backup, and microwave motion sensors. Lumen output is equivalent to 70W metal halide.

Date:	_ Type:	_ Catalog Number:
Project Name:		







# ORDERING INFORMATION

LUMINAIRE								
MODEL	HEIGHT	OUTPUT	ССТ	VOLTAGE	OPTIC	LENS	FINISH	OPTION
PBR1-D Dome-Top Iluminating	<b>42</b> 42"	LOW Output: 10w	<b>30K</b> 3000K	<b>UNV</b> 120-277V	T3 Type III	<b>PGR</b> Prismatic Glass Lens	<b>BL</b> Black	SF Single Fuse (120-277V Only)
Bollard	<b>36</b> 36"	SO Standard Output: 15w	<b>40K</b> 4000K	<b>347</b> 347-480V <sup>1</sup>	<b>T5</b> Type V	SCR Specular Cone Reflector	<b>DB</b> Dark Bronze	<b>DF</b> Double Fuse (120-277V Only)
	<b>30</b> 30"	HO High Output: 22w	<b>50K</b> 5000K			WCR White Cone Reflector	CC Custom RAL Color	<b>SP</b> Surge Protection
						LVR Louvers <sup>2</sup>		GFCI GFCI Outlet (15A, 120V)
						<b>DPC</b> Diffuse Polycarbonate w/ White Cone Reflector <sup>2</sup>		HSS180BL 180° House-Side Shield, Black
								HSS180DB 180° House-Side Shield, Dark Bronze
								HSS180CC 180° House-Side Shield, Custom Color
								MSDP Internal Microwave Sensor <sup>3</sup>
								EM Emergency Battery Backup (90 Minutes, 120-27) Only)
. 470 / 12		Charles O. Land Market						FMOC

<sup>1</sup>347V is only available on the Standard Output Model.

<sup>2</sup>Louvers and Diffused Polycarbonate with White Cone Reflector are only available with Type V Optics.

Internal Microwave Sensor has dimming and remote programming capabilities for mounting heights of 8' to 19'. Available on 120-277V bollards only.

See Page 4 for ordering information of available accessories.



www.PantheonLighting.com

-4°F Cold Start Emergency Battery Backup (90

Minutes, 120-277v Only)

# PBR1-D

# Dome-Top Illuminating Bollard



PHYSICAL	HOUSING	Extruded Aluminum Housing with Flush Mounting Base & Vandal-Resistant Screw, Domed Top, Internal Ballast Tray for Easy Maintenance
	OVERALL DIMENSIONS	7" Diameter x 42.25" Height
	OPERATING TEMPERATURE	-40°F to 104°F (-40°C to 40°C)
	MOUNTING	Mounting Kit with 8" Anchor Bolts Included
	FINISH	Textured Architectural Bronze or Black Powdercoat Finish over a Chromate Conversion Coating

ELECTRICAL	POWER	Low Output	Standard Output	High Output		
	POWER	10 Watts	15 Watts	22 Watts		
	CURRENT	0.08 amps at 120 volts 0.04 amps at 277 volts	0.13 amps at 120 volts 0.05 amps at 277 volts	0.18 amps at 120 volts 0.08 amps at 277 volts		
	CONTROL	0-10V Dimming				
	DRIVER	Electronic Driver   120-277V or 347V, 50/60Hz   Less than 20% THD and PF>0.9 Internal Surge Protection 2kV   150 Microamps Dimming Source Current				

PHOTOMETRIC	LED	3000K		4000K		5000K	
	DELIVERED LUMEN OUTPUT	up to 2178 lumens		up to 2362 lumens		up to 2461 lumens	
	EFFICACY	up to 91.5 lumens per watt		up to 99.2 lumens per watt		up to 103.4 lumens per watt	
	CRI	80		0			
	LUMEN MAINTENANCE			L70 > 147,000 Hours at 77°F*			
		Lens	Lens Lo		Standard Output		High Output
		Prismatic Glass Type III		1-3-1	1-3-1		1-3-1
		Prismatic Glass Type V		1-3-1	1-3-1		1-3-1
	BUG RATING	Louvers Type V		0-2-0	1-2-1		1-3-1
		Cone Reflecto rs Type III		0-2-1	1-3-1		1-3-1
		Cone Reflectors Type V		1-3-1	1-3-1		1-3-1

LIGHT	OPTIC	CCT	LOW OUTPUT		STANDAR	D OUTPUT	HIGH OUTPUT		
DISTRIBUTIONS		ССТ	LUMENS	EFFICACY	LUMENS	EFFICACY	LUMENS	EFFICACY	
	Prismatic Glass	3000K	787	69.6	1101	69.2	1652	69.4	
	Lens	4000K	853	75.5	1195	75.2	1792	75.3	
	Type III	5000K	889	78.7	1246	78.3	1867	78.4	
	Prismatic Glass	3000K	768	68.0	1076	67.7	1613	67.8	
	Lens Type V	4000K	833	73.7	1167	73.4	1750	73.5	
		5000K	868	76.8	1215	76.4	1823	76.6	
	Louvers Type V	3000K	531	47.0	744	46.8	1116	46.9	
		4000K	576	51.0	807	50.8	1211	50.9	
		5000K	600	53.1	841	52.9	1261	53.0	
	Cone	3000K	738	65.3	1033	65	1549	65.1	
	Reflectors	4000K	800	70.8	1120	70.4	1680	70.6	
Тур	Type III	5000K	834	73.8	1167	73.4	1750	73.5	
	Cone	3000K	1037	91.8	1452	91.3	2178	91.5	
Values based on full	Reflectors	4000K	1125	99.6	1575	99.1	2362	99.2	
output. Typ	Type V	5000K	1172	103.7	1641	103.2	2461	103.4	



# Dome-Top Illuminating Bollard



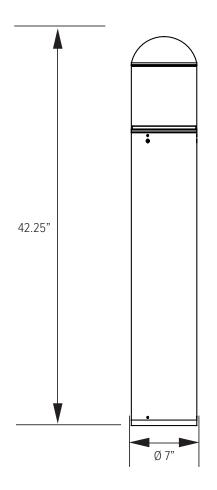
CERTIFICATIONS	SAFETY	CSA Certified
	INGRESS PROTECTION	IP65 Rated for Wet Locations
	WARRANTY	Limited Five Year Warranty

# **OPTICS**



# **DIMENSIONS**

All dimensions are shown in inches unless otherwise noted.





# Dome-Top Illuminating Bollard



# **ACCESSORIES**

Accessories are sold separately and will be field installed. See page one for factory-installable options.

### **MSPRGMR**

Remote Programming Tool for Internal Microwave Sensor



#### **RFBASE**

Bollard Retrofit Base Kit Adapts New Bollards to Most Existing Bolt Patterns.
Die Cast with Powdercoat Finish, Hardware Included. 11 ½" Dia. x 1 ½" H



# ORDERING INFORMATION

# **MOUNTING ACCESSORIES**

#### PBR1-MK04AB

Mounting Kit-Includes Bracket and (3) 4" Zinc-Plated Anchor Bolts

#### PBR1-MK08AB (INCLUDED)

Mounting Kit- Includes Bracket and (3) 8" Zinc-Plated Anchor Bolts

#### PBR1-MK012AB

Mounting Kit-Includes Bracket and (3) 12" Zinc-Plated Anchor Bolts

#### PBR1-MK015AB

Mounting Kit- Includes Bracket and (3) 15" Zinc-Plated Anchor Bolts

#### PBR1-RFBASE-BL

Bollard Retrofit Base - Black - Die-Cast - ø11.5" x 1.5" H - Hardware Included - Adapts New Bollards to Most Existing Bolt Patterns

#### PBR1-RFBASE-DB

Bollard Retrofit Base - Dark Bronze - Die-Cast - ø11.5" x 1.5" H - Hardware Included - Adapts New Bollards to Most Existing Bolt Patterns

### PBR1-RFBASE-CC

 $Bollard\ Retrofit\ Base-Black-Custom\ RAL\ Color-\varpi 11.5"\ x\ 1.5"\ H-Hardware\ Included-Adapts\ New\ Bollards\ to\ Most\ Existing\ Bolt\ Patterns$ 

# **MSPRGMR**

Remote Programming Tool for Use With PBR1-MSDP

# REPLACEMENT PARTS

## PBR1-MSDP

Internal Microwave Sensor with Dimming and Remote Programming (120 to 277v Only)

## PBR1-PCLENS-CLEAR

Round UV Stabilized Polycarbonate Lens

## PBR1-PCLENS-OPAL

Diffused Opal Polycarbonate Lens

## PBR1-BBASE-BL

Die-Cast Aluminum Base Plate - Black Finish

## PBR1-BBASE-DB

Die-Cast Aluminum Base Plate - Dark Bronze Finish

# PBR1-BBASE-CC

Die-Cast Aluminum Base Plate - Custom RAL Color

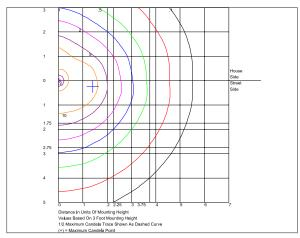
#### PBR1-ADP1

Adapter Plate With Gaskets for Outlet Boxes - Die-Cast Aluminum - Dark Bronze Finish



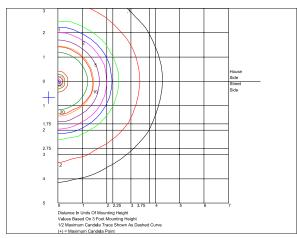


# PHOTOMETRIC DATA



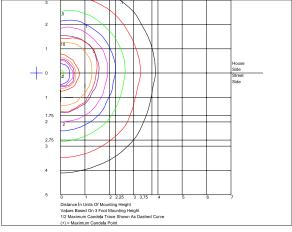
PBR1-22W-50KOUNV-T5-GLS

Grid in feet, Mounting Height = 3 Feet



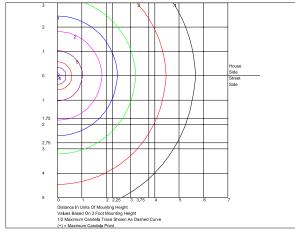
PBR1-22W-50KOUNV-T5-SCR/WCR

Grid in feet, Mounting Height = 3 Feet



PBR1-22W-50KOUNV-T5-LVR

Grid in feet, Mounting Height = 3 Feet



PBR1-22W-50KOUNV-T5-DPC

Grid in feet, Mounting Height = 3 Feet